

General Features

Description: ceiling / wall / ground-mounted LED product

Insulation class: class III

Rated voltage: 24Vdc

Protection Grade: IP67

Impact protection: IK08


Power Factor: > 0.90

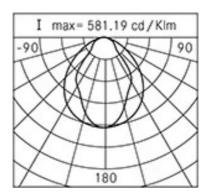
Ambient temperature Ta: -10°C +45°C

Weight: 3.00 kg

Driver: remote (to be ordered separately)

Marks and Certifications: ENEC / CE





Performance Data*

Source flux:	2480 lm
Source power:	14.5 W
Source efficiency:	171 lm/W
Device flux:	1540 lm
Device power:	14.5 W
Appliance efficiency:	106 lm/W
Glare Index Category:	D6



Trail Walk Over Recessed Size: L. 650mm Color Temperature: 3000 K Type of optics: symmetrical 75°/95°

Optical System

Source: LED
Color Temperature: 3000 K
Color Rendering Index (CRI): ≥ 80
Chromatic consistency (SDCM): ≤ 3
Type of optics: symmetrical 75°/95°
Optical group life: >60.000h @Ta25°C L80B10
Light intensity category: G*6

EN60598-1 / EN60598-2-1 / EN60598-2-2 / EN62471

Flow adjustment	On request
Adjusting 1-10V	Х
DALI control	Х

Materials

Body: extrusion and further anodization

Diffuser: transparent flat glass (walkable version up to 1000 kg)

Lenses: highly transparent technopolymer lenses

Fixing system: closing heads and fastening accessories made of die-cast aluminium alloy UNI EN AB 47100 (copper content < 1%)

Seals: extruded anti-age silicone

Screws: stainless steel AISI 304

Colors

natural anodized aluminium Code: 06TR2H2395J

Normative References

Installation and maintenance

Installation: ceiling / wall / ground (outside or recessed) Fixing: recessed housing (wall / ground recessed); adjustable brackets / junction box / junction box with adjustable brackets / ceiling-mounted bracket / suspension kit (for outdoor installation)

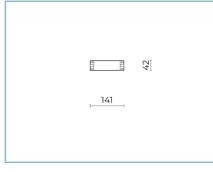
Wiring: pre-wiring with cable L=1500 mm

Ø power cable: bipolar cable 2x0.5 mm² and related connector (included)



Trail Walk Over Recessed Size: L. 650mm Color Temperature: 3000 K Type of optics: symmetrical 75%95°

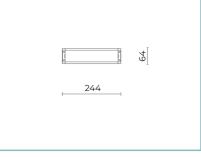
Complements



06TA902X0

Driver

60W-24V IP66

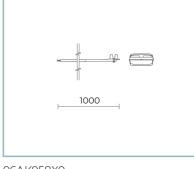


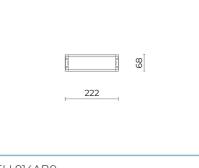
06LL915AB0

Driver 240W-24V IP67 ີ່ນ[82, _____650_____ ສ]

06TR998J0

Recessed housing for ground recessed and wall installation, with IP68 connector





06AK958X0

M3 Kit in/out cable 2x0,75 L=1000 mm with junction box

06LL914AB0

DALI driver 150W-24V IP67

NOTES

*Performance data

The values indicated in this data sheet are nominal values with a tolerance of +/-7%. Source flux and source efficiency data refer to the LED module without optics; in case you are interested in the performance of the LED module complete with optical system, you must multiply the data reported by the factor 0.9.

General Data

The characteristics of the product listed may be subject to change and must be confirmed when ordering. In order to promote constant updating of its products, Cariboni Group reserves the right to make changes without prior notice.

