Sigma Flood Size: medium Color Temperature: 3000 K Type of optics: W-W Wall washer



General Features

Description: LED floodlight Insulation class: class II (class I on request)

Rated voltage: 220-240 V 50/60 Hz

Protection Grade: IP66

Impact protection: IK09

Power Factor: > 0.90

Ambient temperature Ta: -30°C +50°C

Weight: 9,1 kg

Max exposed surface: 0,13 m²

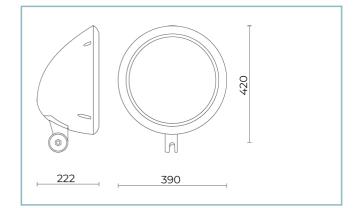
Lateral exposed surface: 0,075 m²


Common mode surge protection: 10 kV

Overvoltage protection differential mode: 6 kV

Driver: included

Marks and Certifications: ENEC/CE





Performance Data*

LED Current:	700 mA
Source flux:	8745 lm
Source power:	65.5 W
Source efficiency:	134 lm/W
Device flux:	6405 lm
Device power:	71 W
Appliance efficiency:	90 lm/W
Glare Index Category:	D6



Sigma Flood Size: medium Color Temperature: 3000 K Type of optics: W-W Wall washer

0

Optical System	Flow
Source: LED L8	DALI
Color Temperature: 3000 K	
Color Rendering Index (CRI): ≥ 80	Mate
Chromatic consistency (SDCM): ≤ 3	Body
Type of optics: W-W Wall washer	conte
Optical group life: >100.000h @Ta25°C L80B10	Scree
Photobiological safety class: EXEMPT GROUP	Lense
ULOR: 0%	Fixing
DLOR: 100%	(copp
Light intensity category: G*6	Seals
Normative References	Screv
EN60598-1 / EN60598-2-3 / EN62471 / EN61547	Wirir
	Finis
Installation and maintenance	powo
Installation: wall / ceiling / ground / side pole / arm	<u> </u>
Pole diameter: Ø 60 - 76 - 102 mm	Color
Tilt: -90° +35°, continously-adjustable pointing and locking system.	Sa Sa
Fixing: fixing base made of die-cast aluminium alloy UNI EN AB 47100 (copper content < 1%), wich can be rotated ± 30°	
Wiring: pre-wired product	
Ø power cable: 10 ÷ 14 mm	
Cable Gland: PG16	
Power supply compartment: independent from the	

optical group

Flow adjustment	Standard
DALI control	Х

erials

y: die-cast aluminium alloy UNI EN AB 47100 (copper ent < 1%)

en: tempered flat glass

ses: high-transparency PMMA

ng system: die-cast aluminium alloy UNI EN AB 47100 per content < 1%)

s: expanded anti-age silicone foam

ws: stainless steel AISI 304

ng plate: zinc-plated steel

sh: phospho-chromatation treated and polyester der-coated in 16 phases to increase weather resistance

ors

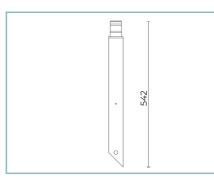
ablé 100 Noir

Code: 06SG4D209C2CHL



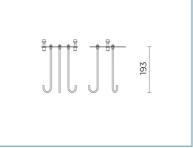
Sigma Flood Size: medium Color Temperature: 3000 K Type of optics: W-W Wall washer

Complements



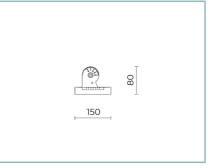
06LT908C0

B117 Picket for ground installation LIT/SIGMA 1xØ60x542. Colour: Sablè 100 Noir.



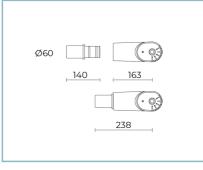
06LT909J0

B118 Anchor for concrete L=200 mm.



06SG903C0

B127 Adjustable joint which can be rotated ±30° and tilted -90° + 35°. Colour: Sablè 100 Noir.



06SG904C0

B128 Adjustable joint for ring and arm Ø 60mm and for picket. Colour: Sablè 100 Noir.

06KS909C0

B89 Connector 4 way IP68

113 27

NOTES

*Performance data

The values indicated in this data sheet are nominal values with a tolerance of +/-7%. Source flux and source efficiency data refer to the LED module without optics; in case you are interested in the performance of the LED module complete with optical system, you must multiply the data reported by the factor 0.9.

General Data

The characteristics of the product listed may be subject to change and must be confirmed when ordering. In order to promote constant updating of its products, Cariboni Group reserves the right to make changes without prior notice.

