T

-90

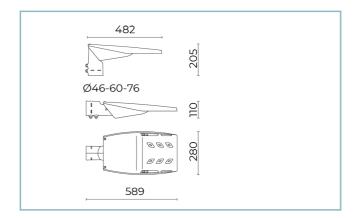
max= 726 cd/Klm

180



General Features

| Description: LED street fixture |
|---|
| Insulation class: class II |
| Rated voltage: 220-240 V 50/60 Hz |
| Protection Grade: IP66 |
| Impact protection: IK08 |
| Surge protection device: integrated 10kV-10kA, Type 3, equipped with LED signaling and thermofusible for disconnection at the end of life; impulse withstand CL II 10kV DM |
| Power Factor: > 0.9 |
| Ambient temperature Ta: -30°C +50°C |
| Weight: 6.50 kg |
| Max exposed surface: 0,13 m ² |
| Lateral exposed surface: 0,036 m ² |
| Common mode surge protection: 10 kV |
| Overvoltage protection differential mode: 10 kV |
| Driver: included |
| Driver lifetime: >100.000h @Ta25°C |
| Marks and Certifications: ENEC/CE |



90

Performance Data*

| Source flux: | 5880 lm |
|-----------------------|----------|
| Source power: | 32 W |
| Source efficiency: | 184 lm/W |
| Device flux: | 5035 lm |
| Device power: | 36 W |
| Appliance efficiency: | 140 lm/W |
| Glare Index Category: | D4 |
| | |



Kairos Pole System Size: small Color Temperature: 2700 K Type of optics: ST-02 Narrow street

Optical System

| Source: LED R2 | Virtu |
|---|----------------|
| Color Temperature: 2700 K | Arran |
| Color Rendering Index (CRI): ≥ 70 | Cons |
| Chromatic consistency (SDCM): ≤ 3 | Adju |
| Type of optics: ST-02 Narrow street | DALI |
| Optical group life: >100.000h @Ta25°C L90B10 | Main |
| Photobiological safety class: EXEMPT GROUP | Powe |
| ULOR: 0% | Wire |
| DLOR: 100% | Prov |
| Light intensity category: G*3 | |
| BUG rating: B1-U0-G1 | Mate |
| Normative References | Body |
| EN60598-1 /EN60598-2-1 / EN62471 / EN61547 | cont |
| | Scree |
| Installation and maintenance | Lens |
| Installation: side pole / arm | Fixin (cop) |
| Pole diameter: Ø 46 - 60 - 76 mm | Seals |
| Tilt: post top 0 +20° (step 5°); arm 0 -20° (step 5°) | Screv |
| Fixing: 2 x AISI 304 stainless steel securing bolts | Wirir |
| Ø power cable: 10 ÷ 14 mm | Finis |
| Cable Gland: PG16 | powe |
| Replaceable wiring plate: removable by unlocking grubscrews | C - L - |
| Replaceable optical unit: each LED module is replaceable | Colo |
| Power supply compartment: independent from the | G |

| optical | aroup |
|---------|-------|
| | |

| Flow adjustment | On request |
|---|------------|
| Virtual Midnight Teaching | Х |
| Arrangement for Zhaga connector (Book 18) | Х |
| Constant flow output (CLO) | Х |
| Adjusting 1-10V | Х |
| DALI control | Х |
| Mains voltage variation | Х |
| Power line telemanagement (PLC) | Х |
| Wireless remote management | Х |
| Provision for motion/light sensors | Х |

erials

ly: die-cast aluminium alloy UNI EN AB 47100 (copper tent < 1%)

een: tempered flat glass 4 mm

ses: high-transparency PMMA

ng system: die-cast aluminium alloy UNI EN AB 47100 oper content < 1%)

s: expanded anti-age silicone foam

ews: stainless steel AISI 304

ing plate: zinc-plated steel

sh: phospho-chromatation treated and polyester vder-coated in 16 phases to increase weather resistance

ors

Grey RAL9006

Code: 01KR1C436814AHM4



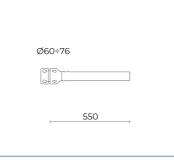
Kairos Pole System Size: small Color Temperature: 2700 K Type of optics: ST-02 Narrow street

Complements



Wall-mounted plate

with a 90° inclination for fixtures with Ø 60 mm fastening part. Colour: grey RAL9006.



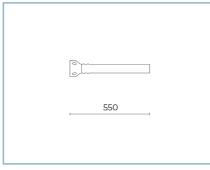
01AK921A0

B1 Single tubular arm Ø 60 mm for poles Ø 60-76 mm. L=550 mm. Colour: grey RAL9006.

| Ø60-76 | |
|------------|--|
| | |
| , <u> </u> | |

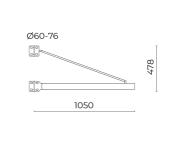
01AK922A0

B2 Double tubular arm Ø 60 mm for poles Ø 60-76 mm. L=550 mm. Colour: grey RAL9006.



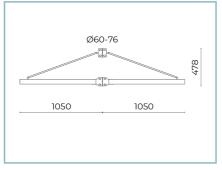
01AK951A0

B1-P Tubular wall-mounted arm Ø 60 mm. L=550 mm. Colour: grey RAL9006.



01AK969A0

B74 Single tubular arm Ø 60 mm with tensioning rod for poles Ø 60-76 mm. L=1050 mm (pole center-fitting center). Colour: grey RAL9006.



01AK968A0

B59 Double tubular arm Ø 60 mm with tensioning rod for poles Ø 60-76 mm. L=1050 mm (pole center-fitting center). Colour: grey RAL9006.

NOTES

*Performance data

The values indicated in this data sheet are nominal values with a tolerance of +/-7%.

Source flux and source efficiency data refer to the LED module without optics; in case you are interested in the performance of the LED module complete with optical system, you must multiply the data reported by the factor 0.9.

General Data

The characteristics of the product listed may be subject to change and must be confirmed when ordering. In order to promote constant updating of its products, Cariboni Group reserves the right to make changes without prior notice.

