

General Features

Description: LED fitting for lighting streets and

urban spaces Insulation class: class II

Rated voltage: 220-240 V 50/60 Hz

Protection Grade: IP66

Impact protection: IK08

Surge protection device: integrated 10kV-10kA, integrated device complete with thermal fuse for disconnection at the end of life; impulse withstand CL II 10kV CM/DM

Power Factor: > 0.90

Ambient temperature Ta: -30°C +50°C

Weight: 6.00 kg

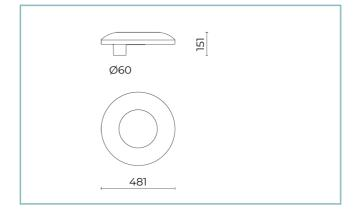
Max exposed surface: 0,18 m²

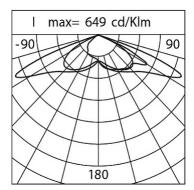
Lateral exposed surface: 0,04 m²

Driver: included

Driver lifetime: >100.000 h @ Ta 25°C (0,2% / 1000h)

Marks and Certifications: ENEC/CE





Performance Data*

Source flux:	5565 lm
Source power:	33.5 W
Source efficiency:	166 lm/W
Device flux:	4425 lm
Device power:	37 W
Appliance efficiency:	120 lm/W
Glare Index Category:	D6



Optical System

Source: LED R1 Color Temperature: 2700 K Color Rendering Index (CRI): ≥ 70 Chromatic consistency (SDCM): ≤ 3 Type of optics: LT-64 Asymmetric beam with backligh Optical group life: >100.000 h @ Ta 25°C L90B10 Photobiological safety class: EXEMPT GROUP ULOR: 0%	
Color Rendering Index (CRI): ≥ 70 Chromatic consistency (SDCM): ≤ 3 Type of optics: LT-64 Asymmetric beam with backligh Optical group life: >100.000 h @ Ta 25°C L90B10 Photobiological safety class: EXEMPT GROUP	
Chromatic consistency (SDCM): ≤ 3 Type of optics: LT-64 Asymmetric beam with backligh Optical group life: >100.000 h @ Ta 25°C L90B10 Photobiological safety class: EXEMPT GROUP	
Type of optics: LT-64 Asymmetric beam with backligh Optical group life: >100.000 h @ Ta 25°C L90B10 Photobiological safety class: EXEMPT GROUP	
Optical group life: >100.000 h @ Ta 25°C L90B10 Photobiological safety class: EXEMPT GROUP	
Photobiological safety class: EXEMPT GROUP	
ULOR: 0%	
DLOR: 100%	
Light intensity category: G*4	
BUG rating: B1-U0-G1	
Normative References	
EN60598-1 / EN60598-2-3 / EN62471 / EN61547	

Installation: post top

Pole diameter: Ø 60 mm (76 mm with accessory)

Wiring: the product is supplied with an outgoing cable (L = 200 mm) and a 2-pin plug and socket connector for a quick and easy installation.

Ø power cable: 10 ÷ 14 mm

Cable Gland: PG16

Replaceable wiring plate: removable plate

Replaceable optical unit: removable by unlocking grubscrews

Screen opening: opening by means of tools

Power supply compartment: independent from the optical system

Flow adjustment	On request
Virtual Midnight Teaching	Х
Arrangement for Zhaga connector (Book 18)	Х
Constant flow output (CLO)	Х
Adjusting 1-10V	Х
DALI control	Х
Mains voltage variation	Х
Wireless remote management	Х
Provision for motion/light sensors	Х

Materials

Body: die-cast aluminium alloy UNI EN AB 47100 (copper content < 1%)

Screen: transparent polycarbonate UV stabilized with photoengraving

Lenses: high-transparency PMMA

Fixing system: die-cast aluminium alloy UNI EN AB 47100 (copper content < 1%)

Seals: expanded anti-age silicone foam

Screws: stainless steel AISI 304

Wiring plate: zinc-plated steel

Finish: phospho-chromatation treated and polyester powder-coated in 16 phases to increase weather resistance

Colors

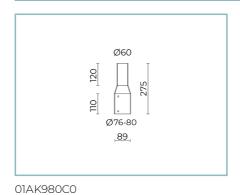
Sablé 100 Noir

Code: 01DUB272825CHM4



Dual Post Top Options: asymmetric Color Temperature: 2700 K Type of optics: LT-64 Asymmetric beam with backlight

Complements





NOTES

*Performance data

The values indicated in this data sheet are nominal values with a tolerance of +/-7%.

Source flux and source efficiency data refer to the LED module without optics; in case you are interested in the performance of the LED module complete with optical system, you must multiply the data reported by the factor 0.9.

General Data

The characteristics of the product listed may be subject to change and must be confirmed when ordering. In order to promote constant updating of its products, Cariboni Group reserves the right to make changes without prior notice.

